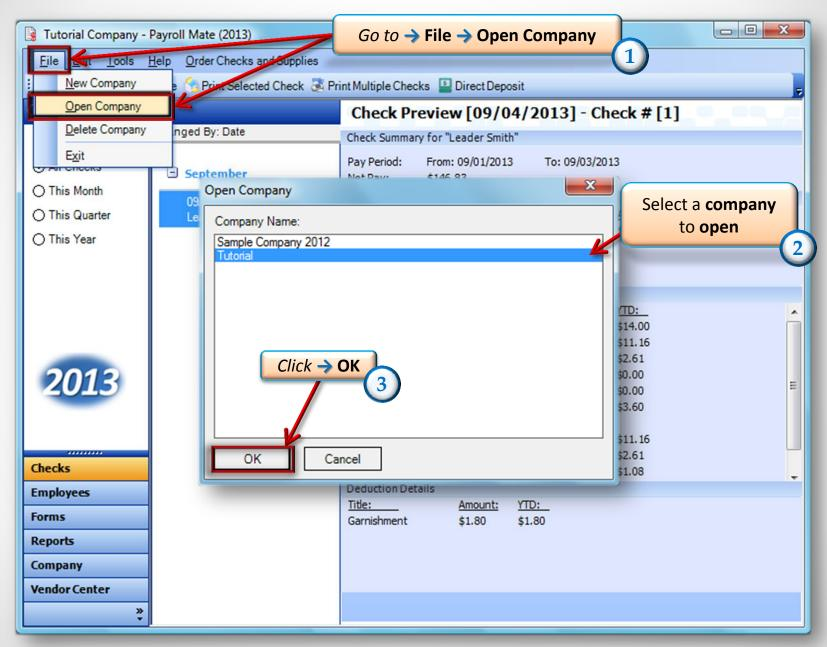
How to Delete a Tax Category in Payroll Mate®

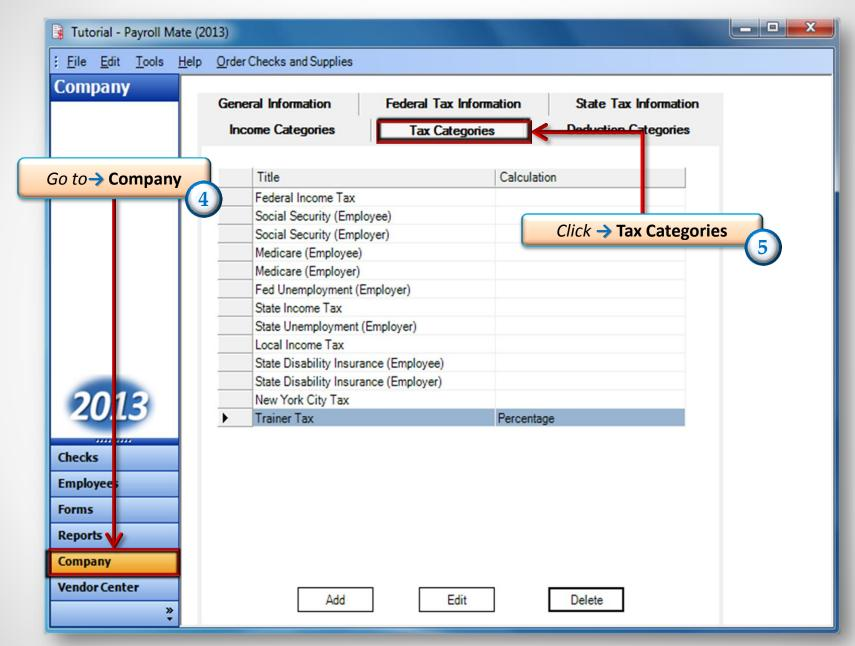
Start by Opening your Payroll Mate Program



•<u>www.PayrollMate.com</u> (800)-507-1992

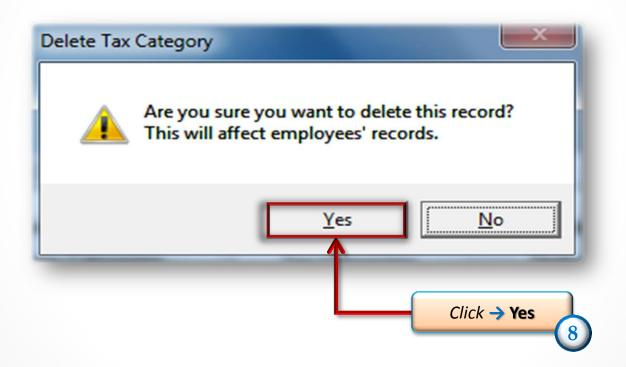


[•] www.PayrollMate.com (800)-507-1992



🔋 Tutorial - Payroll Mate	e (2013)			
<u>Eile Edit T</u> ools <u>H</u> e	Order Checks and Supplies			
Company	General Information Income Categories	Federal Tax Information Tax Categories	State Tax Information Deduction Categories	
	Title	1000000	culation	
	Federal Income Tax			
	Social Security (Em			
	Social Security (Em Medicare (Employee			
	Medicare (Employee			
	Fed Unemployment		Select a Tax Category	
	State Income Tax		Select a lax category	
	State Unemploymen	t (Employer)		6
	Local Income Tax			•
	State Disability Insu			
0040	State Disability Insu	rance (Employer)		
2013	New York City Tax			
Trainer Tax		Perc	entage	
Checks				
Employees				
Forms			Click	Delete
Reports				
Company				
Vendor Center	Add	Edit	Delete	
*				

^{• &}lt;u>www.PayrollMate.com</u> (800)-507-1992





Congratulations. You have deleted a tax category!

www.PayrollMate.com

1-800-507-1992